SC(B)502 | ALITO Collection







Wall Mount

The SC(B)502 embodies the qualities and characteristics that distinguish Cyclone from the competition. This handsome and tasteful range hood is a wonderful compliment to modern and upscale home decor. Featuring button-controlled LED lights and a three-speed fan, the attractive glass canopy broadly frames the filters and blocks smoke and grease from staining the vent shaft. Quiet and powerful, the fan draws air out of your kitchen with minimal sound and is also fitted with a time-delay OFF feature up to nine minutes.

Green Features



3 Speed Push Button Control Panel




Long-Lasting LED Lights



Time-Delay OFF Feature



Grease Cup



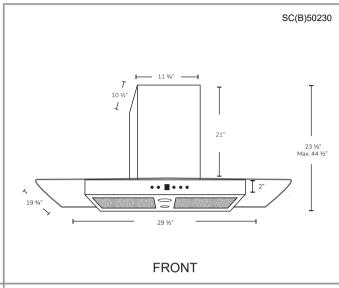
Model	Colour	Ducting	Filters	Size	CFM
SC50230	Stainless Steel	6"	Mesh	30"	550
SC50236	Stainless Steel	6"	Mesh	36"	550
SCB50230	Stainless Steel	6"	Baffle	30"	550
SCB50236	Stainless Steel	6"	Baffle	36"	550

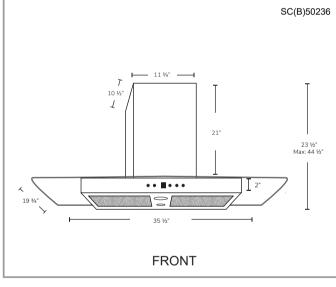
SC(B)502 | ALITO Collection



Features

- · Wall mount range hood
- 6" round duct adapter
- Non-stick aluminum fan blades
- 3 speed push button control
- 2 LED lights (2 x 1.4W, 4000K)
- · Quick release aluminum mesh filters
- Standard chimney fits up to 9 ft. ceiling
- Up to 9 minutes time-delay OFF feature
- Plug-in connection





Options

Filters:

SC502 - Quick Release Aluminum Mesh Filters SCB502 - Quick Release Stainless Steel

Baffle Filters

Chimney Flues:

B1.CH16 - short (7'-8' ceilings)

B1.CH22 - standard (8'-9' ceilings)

B1.CH32 - extended (9'-11' ceilings)

• Widths: 30", 36"

Specifications

Air Flow Volume: 550 CFM

Electrical Connection: 120 V/60 Hz

Power Consumption: 300 Watts

Current: 2.5 Amps

Fan Speed: 1599 RPM

Fan Type: Centrifugal Blower

· Finishes: Stainless Steel

- Ducting: 6" Round

Noise Level: Min. 2 Sones

Max. 6 Sones

